



Key figures







THREE AREAS OF EXPERTISE

Veolia designs and implements solutions for water, waste and energy management in three complementary business activities that work together to create synergies.

We are a partner to cities, for which we are reinventing our approach to traditional markets and to industry, for which we provide customized solutions covering all requirements, whatever the business sector.

Every day, thanks to its activities and its 174,000 employees, Veolia contributes to developing access to resources, preserving and replenishing them.











plants managed

63 million people connected to wastewater systems









facilities operated



39 million people provided
with collection services
on behalf of municipalities









in heating and cooling







53 million MWh produced

Economic data

€24,965 million

In revenue, up 4.5% on 2014 (up 1.4% at constant exchange rates and down 0.6% at constant scope and exchange rates(1))

REVENUE BY BUSINESS ACTIVITY (IN € MILLION)



11,347.7 Water



8,692.0

Waste



4,925.1 Energy



€2,997 million EBITDA, up 11.3%

(up 8.1% at constant scope and exchange rates(1))



€1,315 million Current EBIT,

up 25.5% (up 20.3% at constant exchange rates and 18.6% at constant scope and exchange rates(1))



€580 million Current net income

up sharply





Industry



56% Local government authorities

REVENUE BY SEGMENT (IN € MILLION)

France	5,471.5
EuropeexcludingFrance	8,574.7
Restoftheworld	5,926.1
Global business activities	4,881.0
Other	111.5

(1) Pro forma scope excluding Dalkia France and with Dalkia International fully consolidated.

Human resources data

EMPLOYEES

173,959

WORKFORCE BY GEOGRAPHIC REGION



30% France

51,892 employees



7%Latin
America
11,609
employees



36%

63.701

employees

Europe (excl. France)

7%Africa and Middle East 12,417 employees



15% Asia and Oceania 25,439 employees

WORKFORCE BY BUSINESS ACTIVITY



North America 8,901 employees

• **15%** Energy

47% Water

35% Waste

3% Holding companies and specialist subsidiaries

idiaries 5,102 employees

81,611 employees

61,011 employees

26,235 employees

91% of employees have a permanent contract

13% of employees are under the age of 30

of employees are over the age of 55

PERCENTAGE OF FEMALE EMPLOYEES
BY SOCIO-PROFESSIONAL CATEGORY



33.3% Board of Directors **18.3%** Executive managers

25.3% Managers

21.7% Line managers/ technical

55.7% Officeworkers

8.6% Manualworkers/operatives

Over 20% women in total workforce

BREAKDOWN OF WORKFORCE BY SOCIO-PROFESSIONAL CATEGORY

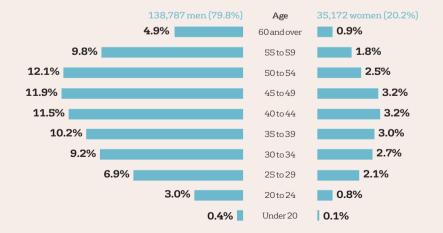








WORKFORCE BREAKDOWN BY AGE



Human resources data

PERCENTAGE OF EMPLOYEES HAVING UNDERGONE AT LEAST ONE TRAINING SESSION DURING THE YEAR

75.5% of employees



CSR commitments
2020 target:
75%
of employees
trained



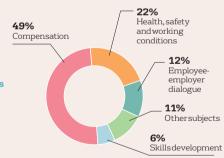
-10%
% of lost-time workplace accidents (excluding travel) in comparison to 2014

2015 MANAGERS COMMITMENT SURVEY



Commitment rate:

CSR commitments 2020 target: over 80%



BREAKDOWN BY TYPE OF AGREEMENT

90%

of employees covered by an employee-employer dialogue program

CSR commitments 2020 target:

95%

Targeted rate of employees' protection via employee-employer dialogue arrangements


CHANGE IN WORKPLACE ACCIDENT FREQUENCY AND SEVERITY RATES



■Frequency of workplace accidents

♦ Severity of workplace accidents

ABSENTEEISM RATE (EXCLUDING MATERNITY, PATERNITY LEAVE)





Environmental data

Preserving resources

€3.5 billion

of revenue linked to circular economy (estimate)

CSR commitments 2020 target:

€3.8 billion

of revenue linked to circular economy



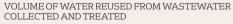
74%Efficiency of drinking water distribution network



96%Wastewater treatment plant efficiency in terms of BODs



59%
Percentage of consumers benefiting from progressive water tariff



(in millions of cubic meters)



+77% in comparison to 2011



30.2 million metric tons of waste recovered as materials or energy



19%
Rate of materials
recovery from treated waste

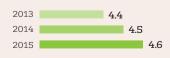


51%
Rate of energy recovery from treated waste



RENEWABLE ENERGY PRODUCED FROM WASTE

(Waste solutions - in millions of MWh)



Environmental

Combating climate change

CSR commitments 2020 target:

achieve

100 million

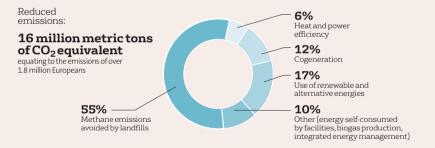
metric tons of CO₂ equivalent of reduced emissions

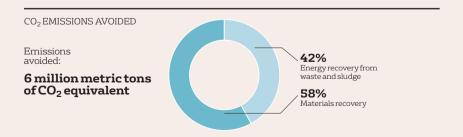
and achieve

50 million


metric tons of CO₂ equivalent of avoided emissions for the period spanning from 2015 to 2020

OVERALL REDUCTION OF GREENHOUSE GAS EMISSIONS






PERCENTAGE OF BIOMASS FUEL CONSUMED IN OVERALL ENERGY CONSUMPTION



The biomass used is locally produced and Veolia is developing a sound management of forests, by working on supply chains.



METHANE CAPTURE RATE FROM LANDFILL SITES





Environmental data

PERCENTAGE OF VEOLIA'S ENERGY CONSUMPTION OF RENEWABLE AND ALTERNATIVE SOURCES



Renewable and alternative energy produced: 16 million MWh, equivalent to 26% of Veolia's production

Alternative energies

■ Renewable energies



sites have implemented an ecological management and/or land planning scheme



58 sites have a partnership with a local nature conservation association

Conserve biodiversity

sites have carried out a biodiversity diagnosis, and deployed an action plan

CSR commitments 2020 target:

carry out a diagnosis and deploy an action plan in

of sites with significant biodiversity potential



Steering environmental performance



CSR commitments 2020 target:

deploy our internal

of our operational

DEPLOYMENT RATE OF ENVIRONMENTAL



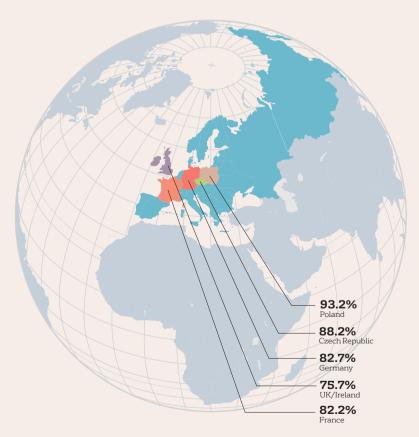
MANAGEMENT SYSTEM

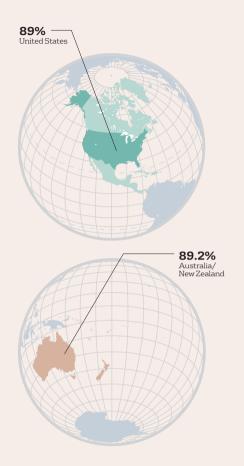
activities

■ Percentage of revenue covered by ISO 14001 certification

Societal data

Percentage of Veolia's spending reinvested locally









29% of strategic suppliers assessed on their CSR performance since 2013

50.3% of active contracts incorporate sustainable development requirements

€6.7 million

spent on adapted and sheltered work

new projects supported by the Veolia Foundation in 2015, equating to an estimate of 2 million euros

Our nine commitments for sustainable development

The sustainable development commitments are supported at the highest level in the company and form part of an approach to make progress on including environmental and social performance in the company's overall performance by 2020.

FOR RESOURCING THE PLANET

- 1 Sustainably manage natural resources by supporting circular economy
- 2 Contribute to combating climate change
- 3 Conserve and restore biodiversity

FOR RESOURCING REGIONS

- 4-Build new models for relations and value creation with our stakeholders
- 5 Contribute to local development
- 6 Supply and maintain services crucial to human health and development

FOR THE WOMEN AND MEN WE EMPLOY

- 7 Guarantee a healthy and safe working environment
- 8 Encourage the professional development and commitment of each employee
- 9 Guarantee respect for diversity and human and fundamental social rights within the company


TO LEARN MORE

View and download

The 2015 CSR Performance Digest



The 2015 Annual and Sustainability Report



www.veolia.com

This document was prepared by Veolia's Communications Department.

Chief Communications Officer: Laurent Obadia.

Editing and coordination: Tania Kieffer.

Cover: Sam Burkardt.

Creation and production: IIAVAS WORLDWIDE PARIS.

Printed by STIPA.



Veolia

36-38, avenue Kléber • 75116 Paris Cedex • France Tel.: +33 (0)171750000

www.veolia.com